# **Emirates World Opportunities Fund**

() Emirates NBD

ASSET MANAGEMENT



Fact Sheet July 2023

### **Details**

Management Company	Waystone Management Company (Lux) S.A.
Investment Manager	Emirates NBD Asset Management Ltd regulated by the Dubai Financial Services Authority
Lead Manager	Dipanjan Ray, CFA
Associate Manager	Richard Lee, CFA
Domicile	Luxembourg
Fund Launch Date	9 September 2014
Current Fund Size	USD 80.3 million
Dealing Frequency	Daily

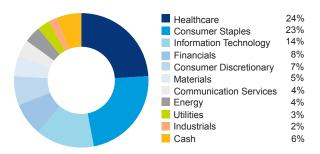
## **Dividend History**

	March	June	September	December
2023	1%	1%		
2022	1%	1%	1%	1%
2021	1%	1%	1%	1%
2020	1%	1%	1%	1%
2019	1%	1%	1%	1%
2018	-	2%	-	2%

## **Top 5 Holdings\***

Nestle S.A.	3.86%
Alphabet Inc.	3.83%
Danaher Corporation	3.77%
Visa Inc.	3.72%
Unilever Plc.	3.71%
Total number of holdings	53

# **Sector Weights\***



<sup>\*</sup> Source: Emirates NBD Asset Management analysis as at 28<sup>th</sup> July 2023. All Shari'a compliant products and services are approved by the Shari'a Supervisory Board of Emirates NBD Asset Management Limited.

## **Contact Details**

Email: assetmanagement@emiratesnbd.com

Tel: +971 4 370 0022

Website: www.emiratesnbd.com/assetmanagement

## **Investment Objective**

The fund is an open-ended Shari'a compliant investment product that aims to achieve medium to long-term capital growth by investing in Shari'a compliant companies globally that exhibit high growth potential and high fundamental quality over time.

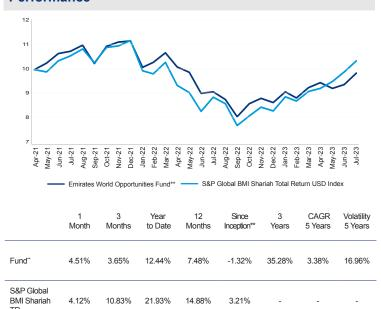
The fund is suitable for investors with a medium to long-term investment horizon and has the option of income paying share classes.

#### Team

With one of the longest track records in the MENA region, Emirates NBD Asset Management operates as an independent asset manager based in the Dubai International Financial Centre and is backed by Emirates NBD Bank PJSC, one of the largest financial service groups in the UAE.

The fund is managed by Dipanjan Ray who has over 12 years industry experience and associate manager Richard Lee, who has been in the industry for over 19 years. The portfolio managers are supported by two analysts. The team includes three CFA charterholders, who provide in-depth company and security analysis, as well as an independent performance/risk manager for overall portfolio monitoring purposes.

### **Performance**

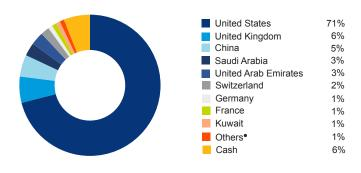


<sup>\*\*</sup> Emirates NBD Asset Management, P Share Class, bid to bid, USD terms with net income reinvested. Formerly Emirates MENA Opportunities Fund. On 3rd May 2021, the fund changed its investment strategy and name.

#### **Asset Allocation\***

Equity	94%
Cash	6%

## **Country Weights\***



Others includes Canada and Netherlands

**Emirates NBD SICAV** 

# **Emirates World Opportunities Fund**



Fact Sheet July 2023

# **Monthly Performance Data**

	January	February	March	April	May	June	July	August	September	October	November	December	Total
2014	-	-	=	-	-	-	-	=	-0.95%	-3.95%	-3.37%	-4.95%	-12.62%
2015	0.08%	1.83%	-3.32%	5.59%	-1.27%	-0.02%	-0.22%	-6.29%	-0.77%	-0.50%	-1.99%	-2.76%	-9.62%
2016	-6.02%	3.37%	2.90%	4.68%	-3.29%	-0.46%	0.94%	-0.26%	-4.52%	1.33%	5.22%	5.35%	8.78%
2017	2.41%	-0.17%	0.59%	-0.81%	0.46%	1.69%	0.29%	1.36%	0.33%	-1.50%	-1.98%	1.65%	4.30%
2018	5.57%	-2.18%	4.35%	1.71%	-1.05%	0.37%	1.37%	-1.36%	-0.81%	-1.28%	-2.08%	-0.64%	3.68%
2019	4.39%	-0.76%	1.45%	5.79%	-4.58%	1.56%	2.79%	-2.80%	-1.36%	-0.75%	0.09%	4.65%	10.39%
2020	1.48%	-4.79%	-23.89%	6.51%	0.51%	6.09%	0.78%	8.33%	3.43%	-1.42%	7.59%	3.15%	3.17%
2021	2.53%	-0.24%	3.34%	5.80%	2.35%	3.57%	0.73%	2.13%	-6.24%	6.20%	1.50%	0.37%	23.72%
2022	-8.84%	1.80%	3.45%	-4.84%	-1.99%	-7.85%	0.60%	-3.16%	-7.17%	5.82%	2.29%	-1.78%	-20.67%
2023	4.52%	-2.42%	4.21%	2.07%	-2.26%	1.47%	4.51%						12.44%

#### **Fund Codes and Fees**

Share Class	NAV / Share (31.07.2023) <sup>M</sup>	Annual Management Fee	Entry Charge	ISIN	Bloomberg Code	
A USD Acc	12.6039	1.50%	Up to 5%	LU1060357412	EMIMOAU LX	
A USD Inc	9.4556	1.50%	Up to 5%	LU1654397329	EMMOAUI LX	
B USD Acc <sup>^</sup>	8.5010	1.50%	-	LU1060357503	EMIMOBU LX	
B USD Inc <sup>^</sup>	8.4663	1.50%	-	LU1654397675	EMMOBUI LX	
B EUR Acc^	9.3582	1.50%	-	LU1317404256	EMMOBEA LX	
B EUR Inc <sup>^</sup>	8.7794	1.50%	-	LU1654397832	EMMOBEI LX	
B AED Acc <sup>^</sup>	-	1.50%	-	LU1317404504	EMMOBAA LX	
B AED Inc <sup>^</sup>	-	1.50%	-	LU1654398053	EMMOBAI LX	
C USD Acc <sup>^</sup>	9.7648	1.50%	-	LU1060357685	EMIMOCU LX	
C USD Inc <sup>^</sup>	-	1.50%	-	LU1654398210	EMMOCUI LX	
C EUR Acc <sup>^</sup>	-	1.50%	-	LU1317404769	EMMOCEA LX	
C EUR Inc <sup>^</sup>	-	1.50%	-	LU1654398483	EMMOCEI LX	
C AED Acc <sup>^</sup>	-	1.50%	-	LU1317404926	EMMOCAA LX	
C AED Inc <sup>^</sup>	-	1.50%	-	LU1654398640	EMMOCAI LX	
D USD Acc	8.9618	1.50%	-	LU2392921438	EMEWODU LX	
D USD Inc	8.2746	1.50%	-	LU2392921511	EMEWDUS LX	
E AED Acc	-	1.50%	Up to 5%	LU1060357768	EMIMOEA LX	
E AED Inc	-	1.50%	Up to 5%	LU1654398996	EMMOEAI LX	
G USD Acc <sup>^</sup>	-	1.50%	Up to 5%	LU1317405147	EMMOGUA LX	
G USD Inc <sup>^</sup>	-	1.50%	Up to 5%	LU1654399291	EMMOGUI LX	
R USD Acc	9.3029	1.00%	Up to 5%	LU1303290396	EMIMORU LX	
R USD Inc	-	1.00%	Up to 5%	LU1654399887	EMMORUI LX	
R GBP Acc	-	1.00%	Up to 5%	LU1303290479	EMIMORG LX	
R GBP Inc	-	1.00%	Up to 5%	LU1654400057	EMMORGI LX	
R EUR Acc	-	1.00%	Up to 5%	LU1303290552	EMIMORE LX	
R EUR Inc	-	1.00%	Up to 5%	LU1654400214	EMMOREI LX	
I USD Acc	-	1.00%	Up to 5%	LU1060357842	EMIMOIU LX	
I USD Inc	-	1.00%	Up to 5%	LU1654399457	EMMOIUI LX	
P USD Acc	11.6755	0.75%	Up to 5%	LU1060357925	EMIMOPU LX	
P USD Inc	-	0.75%	Up to 5%	LU1654399614	EMMOPUI LX	
S USD Acc	-	1.00%	Up to 5%	LU1654400487	EMMOSUA LX	

<sup>^</sup> An additional distribution fee of 0.50% applies.

^ An additional distribution rec o ^^ Pricing date as at 28.07.2023.

Emirates NBD SICAV is domiciled in Luxembourg and regulated by the Luxembourg Commission de Surveillance du Secteur Financier.

The information and opinions expressed herein are made in good faith and are based on sources believed to be reliable but no representation or warranty, express or implied, is made as to their accuracy, completeness or correctness. These opinions are not intended to serve as authoritative investment advice and should not be used in substitution for the exercise of own judgment. This information, including any expression of opinion, has been obtained from or is based upon sources believed to be reliable, and is believed to be fair and not misleading. Any opinion or estimate contained in this material is subject to change without notice. Neither Emirates Islamic PJSC, Emirates NBD Bank PJSC ("Emirates NBD AM") nor any of its directors or employees give any representation or warranty as to the reliability, accuracy or completeness of the information, nor do they accept any responsibility arising in any way (including by negligence) for errors in, or omissions from the information. Emirates NBD AM is regulated by the Dubai Financial Services Authority (DFSA") and can directly engage with Professional Clients only, as defined by the DFSA. For further details of the investment products available from the Emirates NBD and DaM is regulated by the Dubai Financial Services Authority (DFSA") and can directly engage with Professional Clients only, as defined by the DFSA. For further details of the investment products available from the Emirates NBD and DaM is regulated by the Dubai Financial Services Authority (DFSA") and can directly engage with Professional Clients only, as defined by the DFSA. For further details of the investment products available from the Emirates NBD and DaM is regulated by the Dubai Financial Services Authority (DFSA") and can directly engage with Professional Clients only, as defined by the Dubai Financial Services Authority (DFSA") and can directly engage with Professional Clients only, as defined by the Dubai Financial Services Authority (DFSA") and can directly engage with Professional Clients

This information is not for distribution to the general public but for intended recipients only and may not be published, circulated, reproduced or distributed in whole or part to any other person without the written consent of Emirates NBD Group. Where this information relates to the Fund or an investment product licensed to be marketed, it is directed to persons authorised to invest in the Fund / investment product as applicable, and residing in jurisdictions where the Fund / investment product is authorised for distribution or where no such authorisation is required. Prospective investors should be aware that investment in the Fund carries a significant degree of risk. The Fund / investment product is not be guaranteed and historical performances are not indicative of the future or likely performance and should not be construed as being indicative of or otherwise used as a proxy for the future or likely performance of the Fund / investment products. The value of the investment products are subject to investment risks, including person from it can fall as well as rise as the Fund of investment products are subject to investment risks, including almount invested. The information contained herein does not have any regard to the specific investment objectives, financial situation or the particular needs of any person. Furthermore, the Fund contains specific geographical and asset class risks, whereby it might be difficult for an investor to realise an investment in the Fund, or to obtain information about performance. All data contained above is source: Emirates NBD AM, bid to bid with net income reinvested in US Dollar terms. All Shari a compliant products and services are approved by the Shari's Supervisory Board of Emirates NBD Asset Management Limited.

Past performance is not indicative of future performance. The value of investments and the income derived from them may go down as well as up and you may not receive back all the money which you invest.